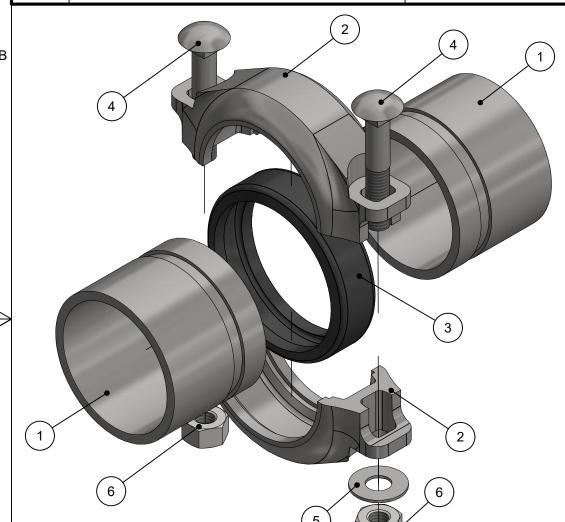
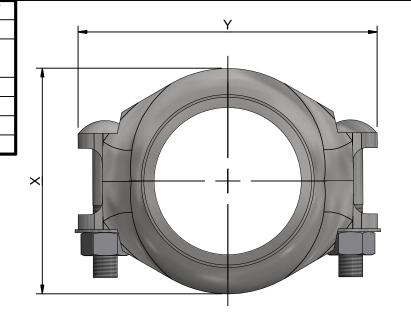
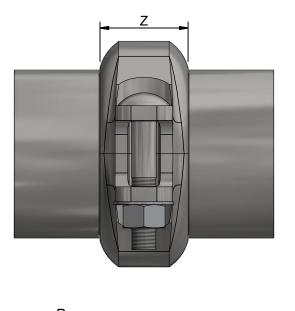
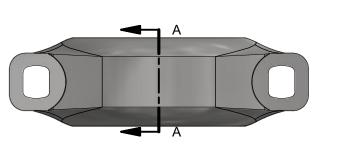
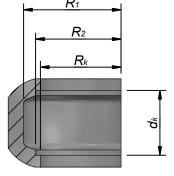
	4	3		
ITEM	DESCRIPTION	MATERIAL	QTY	
1	GROOVED END PIPE (AWWA C606 STANDARD)	METALLIC/NON METALLIC	2	
2	COLIDLING HOUSING	CE8MN/CE3MN (DUPLEX/SUPERDUPLEX	2	
	COUPLING HOUSING	STAINLESS STEEL)		
3	GASKET	EPDM RUBBER	1	
4	ROUND HEAD, SQUARE NECK BOLT	316 STAINLESS STEEL	2	
5	WASHER	316 STAINLESS STEEL	2	
6	HEAVY HEX NUT	SILICON BRONZE/316 STAINLESS STEEL	2	











SECTION A-A

PRESSURE RATING:

1	NOMINAL SIZES	RATED PRESSURE	PROOF TEST PRESSURE
	0.75" - 4"	1500 PSI (103 BAR)	2250 PSI (155 BAR)

DIMENSIONS:

NOMINAL SIZE	X	Y	Z	dk	R1	R2	Rk	APPROX. WT
INCH	INCH [MM]	INCH [MM]	INCH [MM]	INCH [MM]	INCH [MM]	INCH [MM]	INCH [MM]	LB [KG]
3/4	2.00 [50.8]	3.20 [81.3]	1.71 [43.4]	1.37 [34.8]	0.81 [20.5]	0.54 [13.6]	0.48 [12.1]	1.10 [0.50]
1	2.40 [61.0]	3.50 [88.8]	1.71 [43.4]	1.37 [34.8]	1.00 [25.4]	0.67 [16.9]	0.60 [15.2]	1.16 [0.53]
1-1/4	2.72 [69.1]	3.74 [95.0]	1.71 [43.4]	1.35 [34.3]	1.11 [28.2]	0.85 [21.6]	0.77 [19.6]	1.53 [0.70]
1-1/2	3.04 [80.0]	4.17 [105.9]	1.71 [43.4]	1.35 [34.3]	1.23 [31.2]	0.98 [24.9]	0.90 [22.7]	1.57 [0.71]
2	3.50 [88.9]	4.81 [122.2]	1.79 [45.5]	1.35 [34.3]	1.47 [37.3]	1.21 [30.7]	1.13 [28.7]	2.44 [1.11]
2-1/2	3.92 [99.6]	5.38 [136.5]	1.85 [47.0]	1.35 [34.3]	1.72 [43.7]	1.46 [37.0]	1.37 [34.7]	2.79 [1.27]
3	4.70 [119.4]	6.23 [158.2]	1.85 [47.0]	1.35 [34.3]	2.03 [51.6]	1.78 [45.2]	1.68 [42.7]	3.59 [1.63]
4	5.90 [149.7]	7.40 [180.0]	2.02 [51.3]	1.50 [38.1]	2.64 [67.1]	2.28 [57.9]	2.17 [55.2]	6.08 [2.76]

- DIMENSIONS SHOWN IN THE DRAWING ARE INDICATIVE. FOR DETAILED INFORMATION ON GD&T, CONTACT PIEDMONT
 COUPLING IS RATED FOR SCH. 40 PIPE (OR THICKER) WITH CUT GROOVES ONLY
 HOUSING MATERIAL IS DUPLEX (CE8MN) OR SUPER DUPLEX (CE8MN/CE3MN) STAINLESS STEEL, CONFORM TO ASTM A995/A995M-13
 BOLTS ARE ROUND HEAD, SQUARE NECK, 316SS BOLTS, CONFORM TO ASME B18.5-2012
 NUTS ARE HEAVY HEX SILICON BRONZE/316SS, CONFORM TO ASME/ANSI 18.2.2-1987

- 6. WASHERS ARE 316SS, CONFORM TO ASME 18.21.1-2009 7. GASKETS ARE EPDM RUBBER (FLUSH-FIT/C-SHAPE)

NOTES:

PROPRIETARY AND CONFIDENTIAL NOTE:	DRAWING REVISION						
HE INFORMATION CONTAINED IN THIS DRAWING IS	REV	DATE		DRAWN	CHKD	ENG	APPVD
THE SOLE PROPERTY OF PIEDMONT PACIFIC. ANY REPRODUCTION IN PART OR AS A WHOLE WITHOUT							
THE WRITTEN PERMISSION OF PIEDMONT PACIFIC IS PROHIBITED.							
PROHIBITED.							
	1.0	04-05-2018	INITIAL VERSION	JF	CZZ		
4			0				



PIEDMONT PACIFIC
GROOVE END FLEXIBLE PIPE COUPLING

STYLE S COUPLING ASSEMBLY

CALE:	UNIT:	DRAWING NO.	SHEET:	REVISION
N/A	INCH [MM]	1.0	1.0	1.0